CELENT

FINANCIAL FIRMS AND VENDORS CONSIDER THEMSELVES WELL PREPARED

POLLING THE INNOVATION AND INSIGHT DAY AUDIENCE DURING THE PANDEMIC

Dan Latimore and Dennis Kong 30 April 2020

This Celent Poll was sponsored by Bipsync for Innovation and Insight Day 2020.



CONTENTS

Key Takeaways	1
1: Work from Home	1
2: Covid Challenges	2
3: Technology for WFH	3
4: Cloud / SaaS	3
Insights	4
Advice	4
Notable Differences Among Respondents	5
WFH Effectiveness	5
Covid Challenges	5
WFH Technologies	6
Cloud / SaaS Plans	6
Appendix: Survey Questions and Detailed Results	8
Question 1: Post Covid, have you implemented or allowed new technologies to increase the effectiveness of your employees working remotely?	8
Question 2: Which of the following, if any, has your firm found challenging during the Covid-19 crisis to date?	
Question 3: Post Covid, have you implemented or allowed new technologies to increase the effectiveness of your employees working remotely?	14
Question 4: How has Covid changed your company's plans to use cloud (or softwar as a service) relative to your pre-covid cloud strategy?	
Leveraging Celent's Expertise	20
Support for Financial Institutions	20
Support for Vendors	20
Related Celent Research	21

KEY TAKEAWAYS

Celent asked attendees of our live Innovation and Insight presentation on April 16 four questions. We were curious about the effectiveness of work-from-home (WFH); what challenges Covid presented; the technology being used for WFH; and how the pandemic might have changed plans for the cloud and SaaS (Software as a Service).

We were, quite frankly, surprised: Our respondents (440 answered the first question, with some drop-off afterward) portrayed themselves as coping with today's pandemic challenges and as well positioned for the future. Are Celent clients just that much more ahead of the curve than the rest of the financial services industry, or are financial institutions and vendors simply better prepared generally than we thought? Because the attendees skewed toward larger firms for both FIs and providers, we suspect that the poll results show a higher level of preparedness than would be the case if the respondents had included a greater number of smaller companies.

This quick poll did not capture in-depth demographic information, so a more detailed analysis was not possible. We identified type of firm and geography based on registration data but made no analysis of individual firms or responses, nor did we segment by organization size (although most firms were in the upper quartile of their industries). We allowed answers from multiple individuals from a single organization.

The main report discusses the results by question. The next section notes differences among four slices of respondents.

- All respondents
- Financial Institutions compared to non-FIs
- Banks and others compared to insurers, and
- Geography

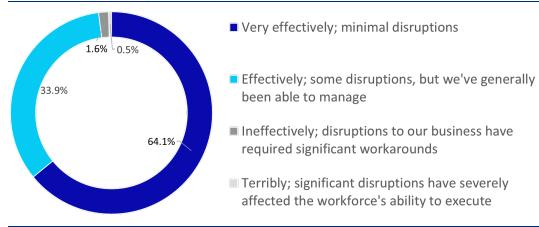
The appendix shows a detailed breakdown of each question cut four ways.

We describe the most salient insights below.

1: WORK FROM HOME

Figure 1 shows that 64% of our respondents said that their firm had managed WFH "very effectively, with minimal disruptions." Another 34% said "effectively; some disruptions, but we've generally been able to manage." That only 2% of respondents said that their WFH programs were ineffective or terrible shows that, initially at least, companies in this poll were able to make the transition. Whether that proves valid over time remains to be seen.

Figure 1: How Effectively Has Your Company Managed Remote Working/WFH in Today's Pandemic Environment? (Choose one)



Source: Celent analysis; N = 440

We hypothesize that Celent's attendees tend to be larger than the average industry player, and therefore better prepared. We have heard anecdotally that many smaller institutions have been facing bigger challenges, particularly regarding the sustainability of their current WFH arrangements.

2: COVID¹ CHALLENGES

Of five Covid challenges we offered (Figure 2), the most popular answer across the board was "none of the above," at 38%. It appears that many firms in the financial technology space — at least those in the Celent network — are coping well (although perhaps we didn't list the right challenges!).

Figure 2: Which of the Following, If Any, Has Your Firm Found Challenging During the Covid-19 Crisis to Date? (Select all that apply)



Source: Celent analysis; N = 402 (individuals answering)

The next-most popular answer was around pipeline, project and task management, with 29% describing it as a challenge. This was a bigger issue for tech providers than for FIs. That the top three answers all revolve around coordination and collaboration suggests a need for executives to pay particular attention to this area. On the flip side, we suspect that the non-glamorous areas of compliance and security may not be receiving the attention they deserve; a potential oversight that could have severe consequences.

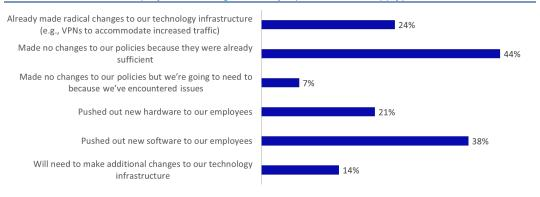
¹ The more complete designation of the virus is "Covid-19;" for ease of use, we have written the shorthand "Covid."

Chapter: Key Takeaways

3: TECHNOLOGY FOR WFH

We asked about the tech changes needed to facilitate working from home (Figure 3). Most popular, at 44%, was "Made no changes to our policies because they were already sufficient." That was skewed by vendors, who were much more prepared. There were few differences among Fls, with pushing out new software being the most popular response.

Figure 3: Post Covid, Have You Implemented or Allowed New Technologies to Increase the Effectiveness of Your Employees Working Remotely? (Select all that apply)



Source: Celent analysis, N = 274 (individuals answering)

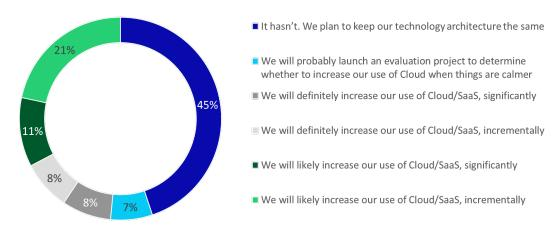
Next-most popular was pushing out new software, followed by many who have already made "radical changes to our technology infrastructure." We've heard anecdotes of digital projects that had languished in procurement for months; with the advent of the pandemic, the project was signed in four days. We've also heard of a very office-based financial institution that had to acquire thousands of laptops for employees who had to suddenly work from home.

The key question in our mind is the sustainability of current solutions. As we move closer to pre-Covid norms (whether we ever fully return seems increasingly unlikely), stop-gap measures may begin to show signs of wear, and companies will have to adjust their technology strategy.

4: CLOUD / SAAS

We asked about how Covid has changed plans to adopt cloud or SaaS (Software as a Service) (Figure 4): 45% said no change; 16% said definite plans to change; 32% said likely to increase; 7% said they'd launch an evaluation. There was little difference between FIs and others. More than half of firms surveyed, then, even among our forward-looking population, will alter their stance toward the cloud.

Figure 4: How Has Covid Changed Your Company's Plans to Use Cloud (or Software as a Service) Relative to Your pre-Covid Cloud Strategy? (Choose one)



Source: Celent analysis, N = 254

INSIGHTS

A few items struck us as we analyzed the results.

- WFH seems to be working well for now, although many technology changes have been or will need to be implemented.
- There's a low level of concern about compliance and security. We suspect that firms
 are perhaps being a little too nonchalant here and should likely pay more attention to
 these two important areas.
- The pandemic has accelerated consideration of cloud and SaaS technologies in financial services; we hypothesize that the opportunity is perhaps even greater among smaller firms.

ADVICE

Our analysis of these quick poll results prompts us to offer three bits of advice.

- Don't be complacent. The situation continues to change. Customer expectations are evolving, as are threat vectors.
- Recognize that employees are an important constituency. Companies typically say that their employees are their biggest asset; now is the time to prove that.
- Look beyond the near term. With six weeks under our belt, begin to plan for mediumand long-term strategic changes. Take some time to ask the big questions, like, even if we could go back to the way we worked before, would we?

It's been said that no crisis should go to waste. The Covid pandemic is undeniably a crisis; what changes will you make to prepare for a new world?

NOTABLE DIFFERENCES AMONG RESPONDENTS

At Celent's virtual Innovation and Insight Day, we asked our live audience four questions over the course of an hour. We wanted to probe the impact of the current pandemic on companies' workforces, technology strategy, and cloud plans. All readers can access the full recording on our hub page.²

They were:

- 1. How effectively has your company managed remote working / WFH in today's pandemic environment?
- 2. Which of the following, if any, has your firm found challenging during the Covid-19 crisis to date?
- 3. Post Covid, have you implemented or allowed new technologies to increase the effectiveness of your employees working remotely?
- 4. How has Covid changed your company's plans to use Cloud (or SaaS, Software as a Service) relative to your pre-Covid cloud strategy?

We note that there were a small number of differences as we analyzed responses from Fls vs. technology providers; banks and others compared to insurers; and the geographic cut across four major regions. The discussions below focus on the salient differences, and the detailed breakdown is shown in *Appendix: Survey Questions and Detailed Results*.

WFH EFFECTIVENESS

Sixty-four percent of our respondents said that their firm had managed WFH "very effectively, with minimal disruptions." Another 34% said "effectively; some disruptions, but we've generally been able to manage."

Technology providers were slightly more skewed toward "very effectively," with 67% in this bucket, compared to 58% for Fls. Banks and insurers were roughly the same. Geographically, Latin America was a slight laggard with only 41% saying they'd coped "very effectively," but even so, only 9% were ineffective or terrible.

COVID CHALLENGES

Of five Covid challenges we offered, the most popular answer across the board at 38% was "none of the above." The next-most popular answer was around pipeline, project and task management, with 29% describing it as a challenge. This was a bigger issue for tech providers than for FIs (Figure 5). We were struck by the low level of concern for compliance and security. We suspect that firms are perhaps being a little too nonchalant here and should likely pay more attention to these two important areas.

² One-time registration required; access to the hub page is open to all.

Compliance, record keeping and reporting

Keeping track of content and ideas for cross-referencing / aggregation

Pipeline, project and task management

Security of sensitive information/IP

Sharing information and collaborating across teams

None of the above

FI Vendor

Figure 5: Financial Institutions and Tech Providers Face Slightly Differing Covid Challenges

Source: Celent analysis

Differences between insurers and other FIs were slight, as were those across geographies.

WFH TECHNOLOGIES

Forty-four percent of respondents said they "Made no changes to our policies because they were already sufficient." That was skewed by the better-prepared vendors (Figure 6).

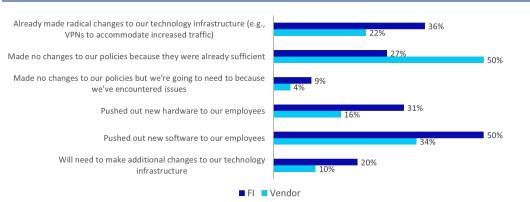


Figure 6: Technology Providers Were Generally Better Prepared Than Financial Firms

Source: Celent analysis

Next-most popular was pushing out new software, where FIs featured more prominently than vendors, followed by many who have already made "radical changes to our technology infrastructure," with FIs again leading the way.

CLOUD / SAAS PLANS

We asked about how Covid has changed plans to adopt cloud or SaaS (Software as a Service). More than half of firms surveyed, then, even among our forward-looking population, will alter their stance toward the cloud. Fls and non-Fls were very similar, while insurers were slightly less likely to change than banks and other Fls. Latin America was the region most likely to change, with APAC next. In North America and EMEA, Covid will not alter the cloud strategy of half the firms (Figure 7).

North America APAC How has Covid changed your company's plans to use cloud (or software as a service) relative to your pre-Covid cloud strategy? It hasn't. We plan to keep our technology architecture the same We will probably launch an evaluation project to determine whether to increase our use of Cloud when things are calmer We will definitely increase our use of Cloud/SaaS, significantly **EMEA Latin America** We will definitely increase our use of Cloud/SaaS, incrementally We will likely increase our use of Cloud/SaaS, significantly We will likely increase our use of Cloud/SaaS, incrementally

Figure 7: APAC and LATAM Are More Likely to Change Cloud Strategy

Source: Celent analysis

The homogeneity of results, with the exceptions detailed above, did not lend itself to deep differentiated insights. We present the full analyses in the Appendix.

Was this report useful to you? Please send any comments, questions, or suggestions for upcoming research topics to info@celent.com.

APPENDIX: SURVEY QUESTIONS AND DETAILED RESULTS

The exact polling questions follow, together with graphs showing four cuts of the data.

- All respondents
- Financial Institutions compared to non-FIs
- Banks (and others) compared to insurers
- · Geographic split

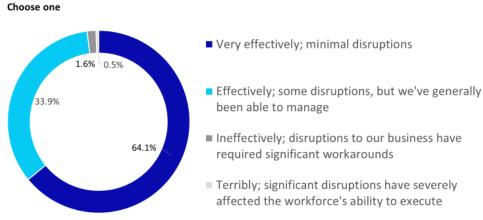
We report these results without comment; they are for completeness.

QUESTION 1: POST COVID, HAVE YOU IMPLEMENTED OR ALLOWED NEW TECHNOLOGIES TO INCREASE THE EFFECTIVENESS OF YOUR EMPLOYEES WORKING REMOTELY?

- A. Very effectively; minimal disruptions
- B. Effectively; some disruptions, but we've generally been able to manage
- C. Ineffectively; disruptions to our business have required significant workarounds
- D. **Terribly**; significant disruptions have severely affected the workforce's ability to execute

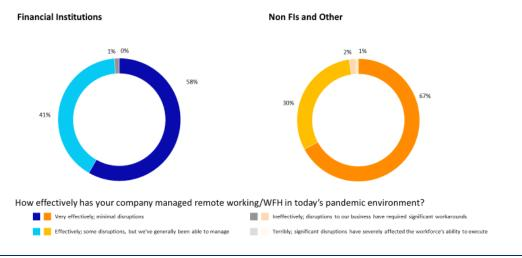
Figure 8: Question 1, All Respondents

HOW EFFECTIVELY HAS YOUR COMPANY MANAGED REMOTE WORKING/WFH IN TODAY'S PANDEMIC ENVIRONMENT?



N = 440

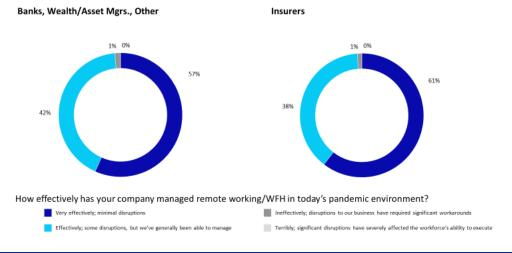
VENDORS AND OTHER HANDLED WFH MODERATELY BETTER



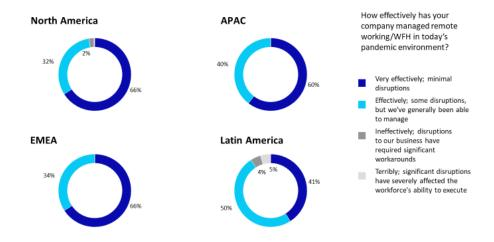
Source: Celent analysis

Figure 10: Question 1, Banks & Others Compared to Insurers

FINANCIAL INSTITUTIONS SHOWED LITTLE DIFFERENTIATION



LATIN AMERICA WAS LEAST EFFECTIVE, BUT STILL QUITE GOOD



Chapter: Appendix: Survey Questions and Detailed Results

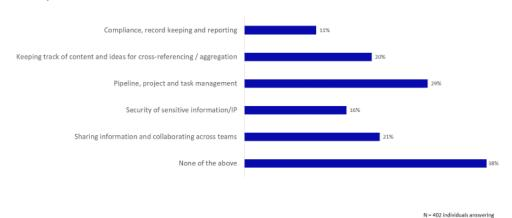
QUESTION 2: WHICH OF THE FOLLOWING, IF ANY, HAS YOUR FIRM FOUND CHALLENGING DURING THE COVID-19 CRISIS TO DATE?

- A. Keeping track of content and ideas for cross-referencing / aggregation
- B. Sharing information and collaborating across teams
- C. Pipeline, project and task management
- D. Security of sensitive information/IP
- E. Compliance, record keeping and reporting
- F. None of the above

Figure 12: Question 2, All Respondents

WHICH OF THE FOLLOWING, IF ANY, HAS YOUR FIRM FOUND CHALLENGING DURING THE COVID-19 CRISIS TO DATE? (SELECT ALL THAT APPLY)

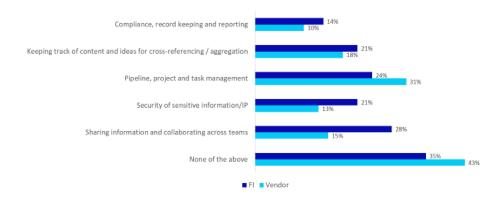
All Respondents



Chapter: Appendix: Survey Questions and Detailed Results

FINANCIAL FIRMS AND VENDORS GENERALLY HANDLED CHALLENGES WELL

Financial Institutions compared to Tech Providers

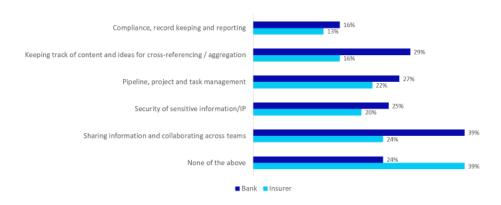


Source: Celent analysis

Figure 14: Question 2, Banks Compared to Insurers

BANKS AND INSURERS DIFFERED SLIGHTLY, WITH INSURERS MORE LIKELY TO ANSWER NONE OF THE ABOVE

Banks Compared to Insurers



APAC GRADED ITSELF HARDEST

Regional Comparisons



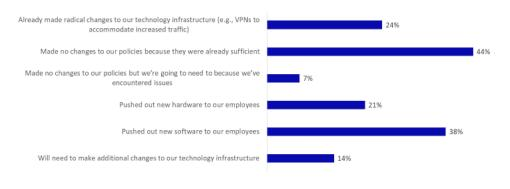
QUESTION 3: POST COVID, HAVE YOU IMPLEMENTED OR ALLOWED NEW TECHNOLOGIES TO INCREASE THE EFFECTIVENESS OF YOUR EMPLOYEES WORKING REMOTELY?

- A. Pushed out new software to our employees
- B. Pushed out new hardware to our employees
- C. Made no changes to our policies because they were already sufficient
- Made no changes to our policies but we're going to need to because we've encountered issues
- E. Already made radical changes to our technology infrastructure (e.g., VPNs to accommodate increased traffic)
- F. Will need to make additional changes to our technology infrastructure

Figure 16: Question 3, All Respondents

POST COVID, HAVE YOU IMPLEMENTED OR ALLOWED NEW TECHNOLOGIES TO INCREASE THE EFFECTIVENESS OF YOUR EMPLOYEES WORKING REMOTELY?

Select all that apply

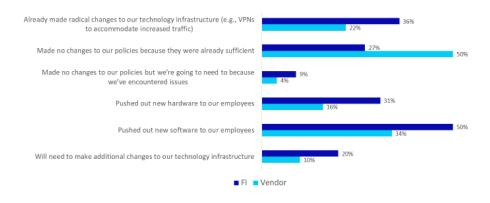


N = 274

Chapter: Appendix: Survey Questions and Detailed Results

TECHNOLOGY PROVIDERS WERE GENERALLY BETTER PREPARED THAN FINANCIAL FIRMS

FIs compared to Tech Providers

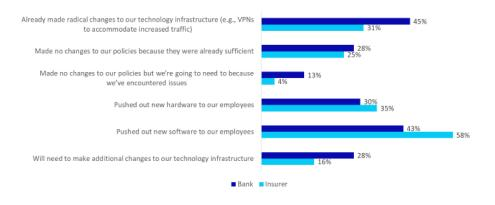


Source: Celent analysis

Figure 18: Question 3, Banks Compared to Insurers

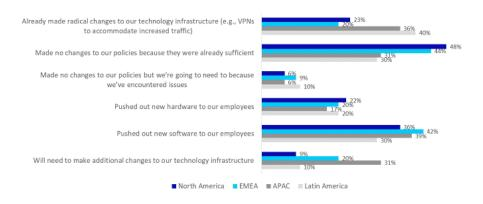
BANKS AND INSURERS WERE QUITE SIMILAR

Banks Compared to Insurers



THERE WERE ONLY SLIGHT REGIONAL DIFFERENCES FOR OVERALL PREPAREDNESS

Differences across geographies

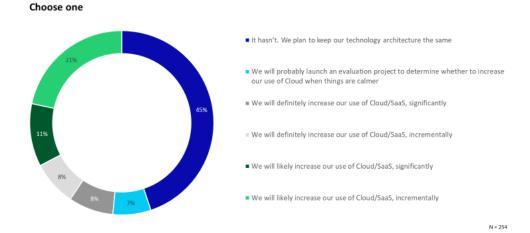


QUESTION 4: How has Covid Changed Your Company's plans to use cloud (or software as a service) relative to your pre-covid cloud strategy?

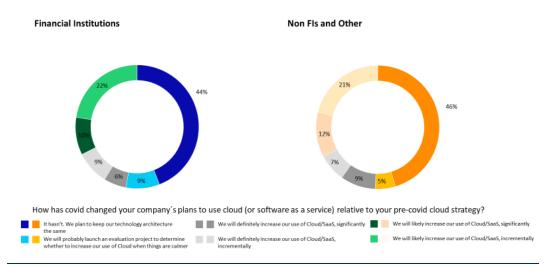
- A. It hasn't. We plan to keep our technology architecture the same
- B. We will probably launch an evaluation project to determine whether to increase our use of Cloud when things are calmer
- C. We will likely increase our use of Cloud/SaaS, incrementally
- D. We will likely increase our use of Cloud/SaaS, significantly
- E. We will definitely increase our use of Cloud/SaaS, incrementally
- F. We will definitely increase our use of Cloud/SaaS, significantly

Figure 20: Question 4, All Respondents

HOW HAS COVID CHANGED YOUR COMPANY'S PLANS TO USE CLOUD (OR SOFTWARE AS A SERVICE) RELATIVE TO YOUR PRE-COVID CLOUD STRATEGY?



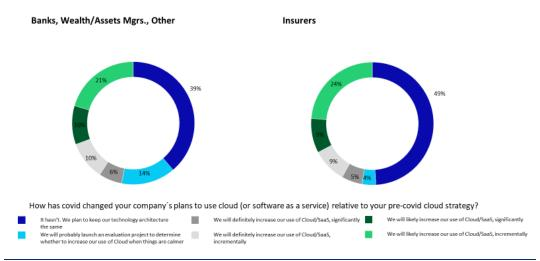
THERE IS LITTLE VARIATION BETWEEN BANKS AND VENDORS



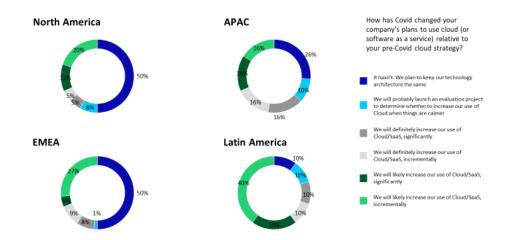
Source: Celent analysis

Figure 22: Question 4, Banks & Others Compared to Insurers

INSURERS A BIT MORE LIKELY TO STAND PAT



APAC AND LATAM MORE LIKELY TO CHANGE CLOUD STRATEGY



LEVERAGING CELENT'S EXPERTISE

If you found this report valuable, you might consider engaging with Celent for custom analysis and research. Our collective experience and the knowledge we gained while working on this report can help you streamline the creation, refinement, or execution of your strategies.

SUPPORT FOR FINANCIAL INSTITUTIONS

Typical projects we support related to cloud and other new technologies include:

Vendor short listing and selection. We perform discovery specific to you and your business to better understand your unique needs. We then create and administer a custom RFI to selected vendors to assist you in making rapid and accurate vendor choices.

Business practice evaluations. We spend time evaluating your business processes, particularly with respect to new technology adoption. Based on our knowledge of the market, we identify potential process or technology constraints and provide clear insights that will help you implement industry best practices.

IT and business strategy creation. We collect perspectives from your executive team, your front line business and IT staff, and your customers. We then analyze your current position, institutional capabilities, and technology against your goals. If necessary, we help you reformulate your technology and business plans to address short-term and long-term needs.

VendorMatch digital service. Our digital service offers a vendor discovery and shortlisting tool that enables you to scope the market for financial technology that meets your requirements, quickly determine a solution's core functionality and features, compare solutions, and manage your evaluation.

SUPPORT FOR VENDORS

We provide services that help you refine your product and service offerings. Examples include:

Product and service strategy evaluation. We help you assess your market position in terms of functionality, technology, and services. Our strategy workshops will help you target the right customers and map your offerings to their needs.

Market messaging and collateral review. Based on our extensive experience with your potential clients, we assess your marketing and sales materials — including your website and any collateral.

Chapter: Related Celent Research

RELATED CELENT RESEARCH

Celent Innovation and Insight Day Hub Page April 2020

Celent Coronavirus Hub Page April 2020

Copyright Notice

Prepared by

Celent, a division of Oliver Wyman, Inc.

Copyright © 2020 Celent, a division of Oliver Wyman, Inc., which is a wholly owned subsidiary of Marsh & McLennan Companies [NYSE: MMC]. All rights reserved. This report may not be reproduced, copied or redistributed, in whole or in part, in any form or by any means, without the written permission of Celent, a division of Oliver Wyman ("Celent") and Celent accepts no liability whatsoever for the actions of third parties in this respect. Celent and any third party content providers whose content is included in this report are the sole copyright owners of the content in this report. Any third party content in this report has been included by Celent with the permission of the relevant content owner. Any use of this report by any third party is strictly prohibited without a license expressly granted by Celent. Any use of third party content included in this report is strictly prohibited without the express permission of the relevant content owner. This report is not intended for general circulation, nor is it to be used, reproduced, copied, quoted or distributed by third parties for any purpose other than those that may be set forth herein without the prior written permission of Celent. Neither all nor any part of the contents of this report, or any opinions expressed herein, shall be disseminated to the public through advertising media, public relations, news media, sales media, mail, direct transmittal, or any other public means of communications, without the prior written consent of Celent. Any violation of Celent's rights in this report will be enforced to the fullest extent of the law, including the pursuit of monetary damages and injunctive relief in the event of any breach of the foregoing restrictions.

This report is not a substitute for tailored professional advice on how a specific financial institution should execute its strategy. This report is not investment advice and should not be relied on for such advice or as a substitute for consultation with professional accountants, tax, legal or financial advisers. Celent has made every effort to use reliable, up-to-date and comprehensive information and analysis, but all information is provided without warranty of any kind, express or implied. Information furnished by others, upon which all or portions of this report are based, is believed to be reliable but has not been verified, and no warranty is given as to the accuracy of such information. Public information and industry and statistical data, are from sources we deem to be reliable; however, we make no representation as to the accuracy or completeness of such information and have accepted the information without further verification.

Celent disclaims any responsibility to update the information or conclusions in this report. Celent accepts no liability for any loss arising from any action taken or refrained from as a result of information contained in this report or any reports or sources of information referred to herein, or for any consequential, special or similar damages even if advised of the possibility of such damages.

There are no third party beneficiaries with respect to this report, and we accept no liability to any third party. The opinions expressed herein are valid only for the purpose stated herein and as of the date of this report.

No responsibility is taken for changes in market conditions or laws or regulations and no obligation is assumed to revise this report to reflect changes, events or conditions, which occur subsequent to the date hereof.

For more information please contact info@celent.com or:

Dan Latimore Dennis Kong

AMERICAS

Tel.: +1.415.743.7900 Fax: +1.415.743.7950

Rua Arquiteto Olavo Redig de Campos, 105 Edifício EZ Tower – Torre B –

26° Andar São Paulo SP 04711-904

Tel.: +55 11 3878 2000

Brazil

dlatimore@celent.com
dkong@celent.com

USA	France
99 High Street, 32 nd Floor Boston, MA 02110-2320	1 Rue Euler Paris 75008
Tel.: +1.617.262.3120	
Fax: +1.617.262.3121	Tel.: +33.1.45.02.30.00 Fax: +33.1.45.02.30.01
1104	Hatta d Kinardana
USA	United Kingdom
1166 Avenue of the Americas New York, NY 10036	55 Baker Street London W1U 8EW
Tel.: +1.212.541.8100 Fax: +1.212.541.8957	Tel.: +44.20.7333.8333 Fax: +44.20.7333.8334
USA	Italy
Four Embarcadero Center, Suite 1100 San Francisco, CA 94111	Galleria San Babila 4B Milan 20122

EUROPE

ASIA

Japan

The Imperial Hotel Tower, 13th Floor 1-1-1 Uchisaiwai-cho Chiyoda-ku, Tokyo 100-0011

Tel: +81.3.3500.3023 Fax: +81.3.3500.3059

Hong Kong

Unit 04, 9th Floor Central Plaza 19 Harbour Road, Wanchai

Tel.: +852 2301 7500

Switzerland

Tessinerplatz 5 Zurich 8027

Tel.: +41.44.5533.333

Tel.: +39.02.305.771 Fax: +39.02.303.040.44